#### Шагарова Анна Владимировна.

**My Lovely Pets 1. Course Book 1.** Авторское методическое пособие / А. В. Шагарова. – Чебоксары: Издательство «ЭКСПОЛ ГРУПП», 2022. – 67 с.

Книга с зарисовками о милых животных. Взаимодействуя с этими героями, мы знакомимся с новой лексикой и грамматикой. Закрепляем информацию с помощью диалогов и театрализации.

Как устроена основная книга? Разворот посвящён работе в классе, по нему построен весь урок. Далее следуют страницы с заданиями для домашней работы, страница для контрольного чтения.


Особая благодарность за редактирование книги Веронике Крючковой.

Огромная благодарность за осмысленное прочтение книги Алене Рындиной

Отдельная благодарность за верстку книги Юлии Примаковой.

Издание третье. Исправленное и доработанное. © Шагарова Анна Владимировна, 2022 © «ЭКСПОЛ ГРУПП», 2022

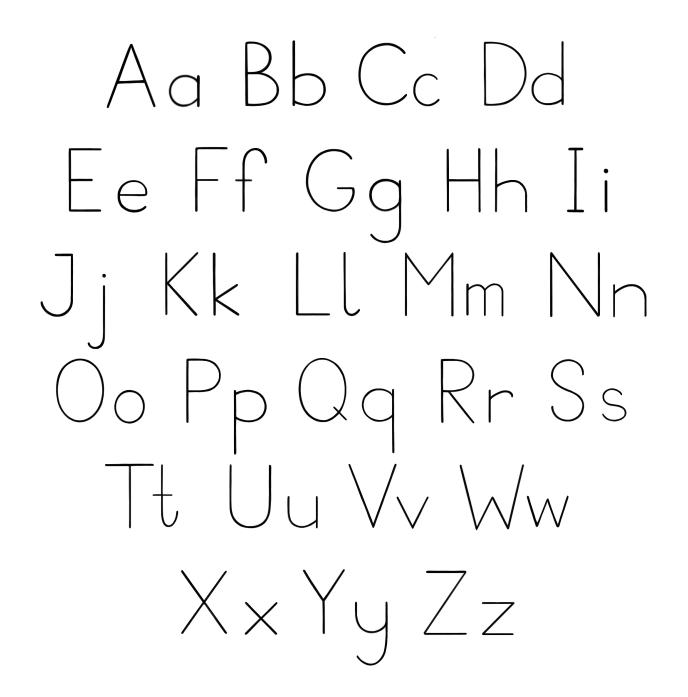
Все авторские права защищены. Любое копирование и воспроизведение допускается только с письменного разрешения автора.




Cheboksary 2022

## Contents

Pig	. 4
Hen	8
Ostrich	20
Caterpillar	28
Crocodile	. 36
Goat	44
Black Bug	. 52
Snail	. 60









In the garden we collect apples.



S: I \_\_\_\_\_big. You are little.

B: No, I \_\_\_\_\_big.

You are little.

4 Write like. Read and say.

In the garden we dig the ground.



- S: I\_\_\_\_\_carrots.
- B: I\_\_\_\_\_ carrots and corn.
- S: I\_\_\_\_\_carrots, corn, and broccoli.
- B: I\_\_\_\_\_ carrots, corn, broccoli,

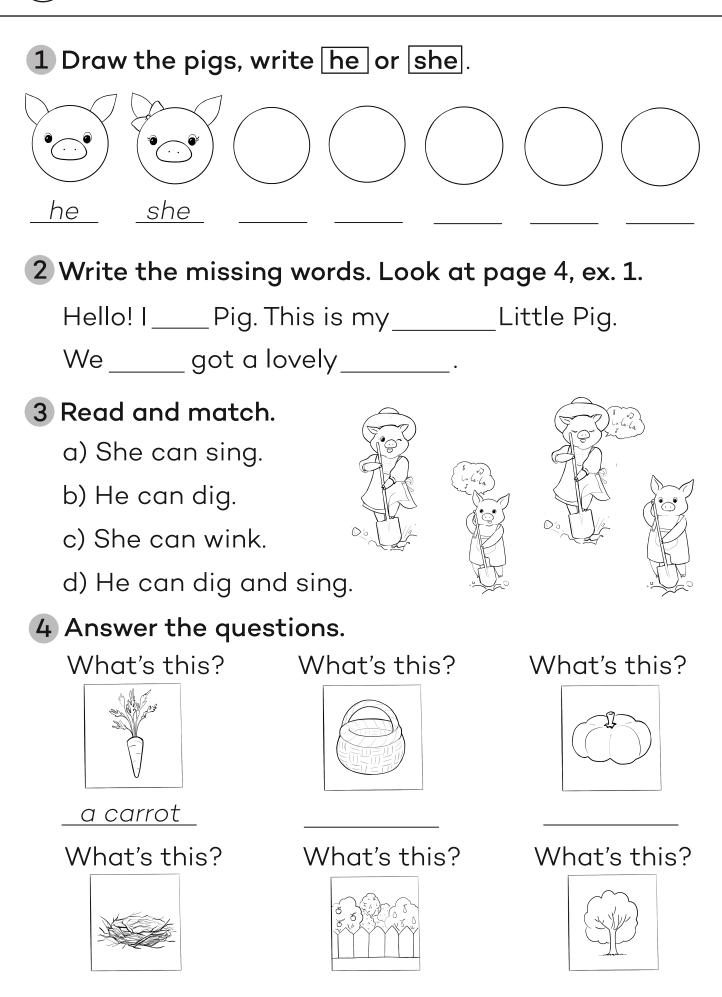
pumpkin, and hot milk.

## 5 Write see. Read and say.

In the garden we play "I can see..." game.



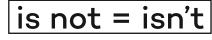
- S: I can \_\_\_\_\_a tree.
- B: I can \_\_\_\_\_ a tree and a nest.
- S: I can \_\_\_\_\_ a tree, a nest and
  - some eggs.
- S: I can \_\_\_\_\_ a tree, a nest, some eggs, and ... Hen!



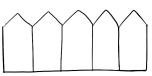
PIG. LESSON 1. HOMEWORK 2.

- 1 Write It's. It is = It's a) It is a pig. <u>It's</u> a pig. b) It is a tree. \_\_\_\_\_a tree. c) It is a basket.\_\_\_\_a basket. d) It is a garden.\_\_\_\_ a garden. 2 Write isn't. a) She is not big. She <u>isn't</u> big. b) He is not little. He \_\_\_\_\_ little. c) He is not big. He \_\_\_\_\_ big. d) She is not little. She \_\_\_\_\_ little. 3 Write It's or isn't. a) It is a pig.<u>*It's*</u> a pig. b) It is a tree.\_\_\_\_ a tree. c) The garden is not big. The garden \_\_\_\_\_big. d) The basket is not brown. The basket\_\_\_\_\_ brown. 4 Write He or She.
  - a) \_\_\_\_\_ can dig.
  - b) \_\_\_\_\_ can sing.
  - c) likes milk.
  - d) is big.











1 Write a. Read and say.







It isn't\_\_pen. It isn't \_\_pen. It's \_\_pencil. It's \_\_rubber. It isn't \_\_pen. It isn't \_\_pen. It's \_\_notebook.

2 Read. Colour the pens.



lt isn't red. It's blue.



lt isn't red. It's orange.



lt isn't red. It's pink.



lt isn't red. lt's purple.

Hello, I'm Hen. I want to buy a red pen.



lt isn't \_\_\_ pen lt's \_\_\_ pencil case



It is \_\_\_ pen!




lt isn't red. It's black.



lt isn't red. It's brown.





## 1 Write Her. Read and say.

These are my friends. They say,




"\_\_\_\_\_ school bag is red.

\_\_\_\_\_ notebook is red.

\_\_\_\_\_ rubber is red.


<sup>37</sup> She really likes red colour".

**2** Write write. Read and say.



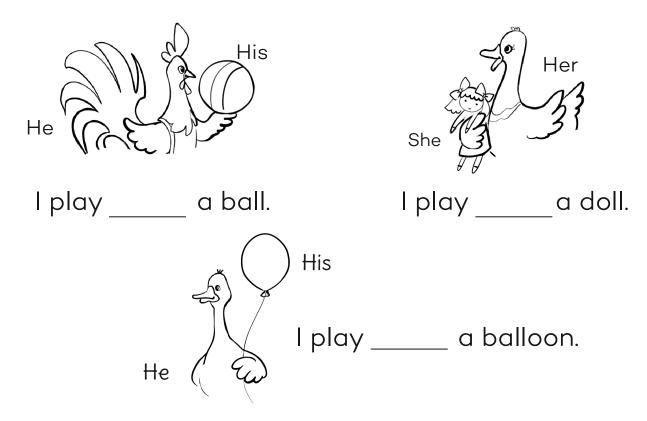
**3** Write number. Read and say.

Friends, can you guess the number?





4 Write with. Read and say.



## **5** Read. Colour the toys in exercise 4.



His ball is green.

His balloon is yellow.

Her doll is pink and blue.

My toy in the box is red.


## 6 Write with. Read and say.

Hen is playing \_\_\_\_\_ her toy. Rooster is playing \_\_\_\_\_ his ball. Goose is playing \_\_\_\_\_ his balloon. Duck is playing \_\_\_\_\_ her doll. Can we play with you? Let's play together!



#### 1 Write play. Read and say. Do you I want Iwant Iwant want to play to\_\_\_\_! to\_\_\_\_! to\_\_\_\_! school? 2 Read and write. Yes, I can. I really like it. Can you count? Iam a teacher lam a student One plus one is \_\_\_\_\_ Two plus three is\_\_\_\_\_ Six plus four is\_\_\_\_\_ Five plus five is\_\_\_\_\_ 3 Read and draw. a teacher £ Yes, I can. Can you draw? I really like it, 1 am a student a frog a house a tree

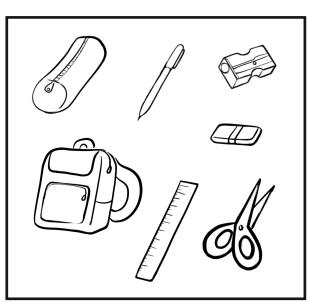
HEN. LESSON 3





- 1 Write a. Read and say.
  - a) It's<u>a</u>pencil.
  - b) It's\_\_\_\_pen.
  - c) It's\_\_\_\_pencil case.
- 2 Read and colour.
  - a) The pen is red.
  - b) The pencil case is blue.
  - c) The rubber is pink.
  - d) The sharpener is grey.
  - e) The school bag is yellow.
  - f) The ruler is green.
  - g) The scissors are purple.

- d) It's\_\_\_\_rubber.
- e) It's\_\_\_\_notebook.
- f) It's\_\_\_\_ruler.



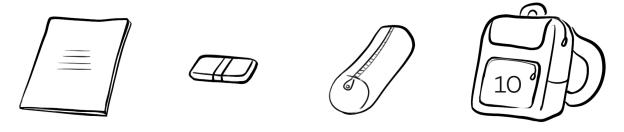
- **3** Write colour. Read and answer.
  - a) What <u>colour</u> is your pen? My pen is blue.
  - b) What\_\_\_\_\_is your ruler?
  - c) What \_\_\_\_\_ is your school bag?
  - d) What\_\_\_\_\_ is your sharpener?
  - e) What \_\_\_\_\_\_ is your pencil case?

## 1 Write the numbers.

- a) Can you write number "one"?\_\_\_1
- b) Can you write number "three"?\_\_\_\_\_
- c) Can you write numbers "two and "four"?\_\_\_\_\_
- d) Can you write numbers "five" and "six"?\_\_\_\_\_
- e) Can you write numbers "nine" and "ten"?\_\_\_\_\_

## 2 Write numbers on things.

- a) Number "ten" is on the school bag.
- b) Number "six" is on the pencil case.
- c) Number "five" is on the rubber.
- d) Number "four" is on the notebook.



**3** Write the words two times.

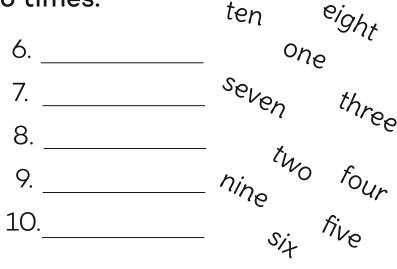
1. <u>one, one</u>

2. \_\_\_\_\_


3. \_\_\_\_\_

4.\_\_\_\_\_


5. \_\_\_\_\_



## **1** Unscramble the words.







**3** Look at the numbers in ex. 2. Answer.

a) What colour is "one"?	lt's yellow.
b) What colour is "eight"?	

c) What colour is "four"?d) What colour is "three"?

e) What colour is "five"?\_\_\_\_\_

# 1 Read and match. Colour. a) Her pencil is purple. Her school bag is yellow.

b) His ruler is blue.

His notebook is orange.

c) His rubber is green.

His pencil case is black.

2 Read the words. Write the sentences.

- a) favourite, is, Her, number, ten Her favourite number is ten.
- b) want, to, play, l

c) plays, Hen, with, toy, her

d) colour, What, your, pen, is, ?

e) takes, She, pen, red, a









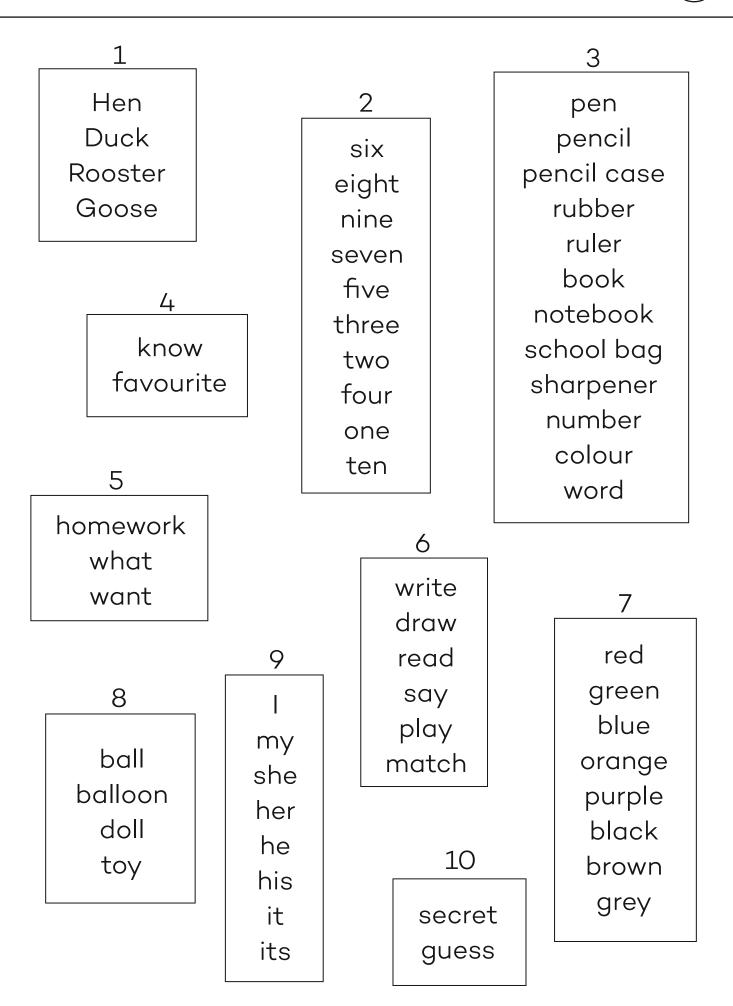









#### HEN. READING TIME.




(19)


## OSTRICH. LESSON 1.



#### OSTRICH. LESSON 1.




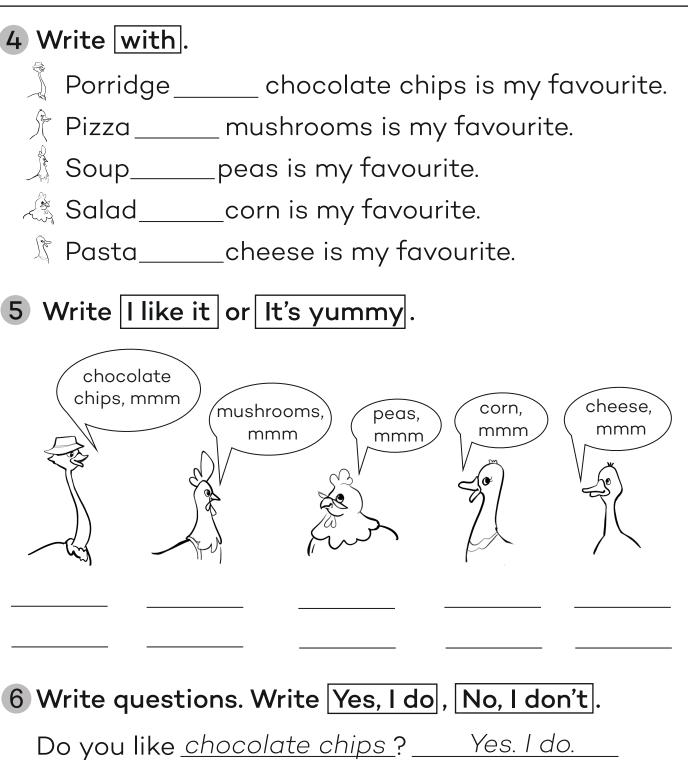
## OSTRICH. LESSON 2.



2 Read. Find ch

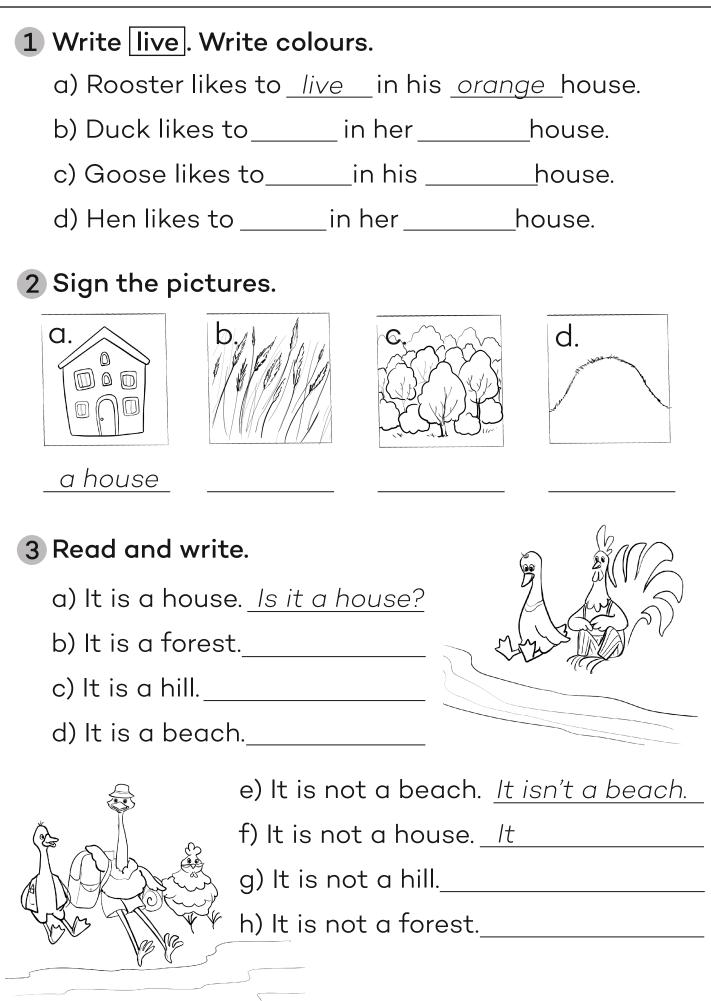
It is porridge. I eat porridge. I eat porridge for lunch. For lunch I eat porridge with chocolate chips.

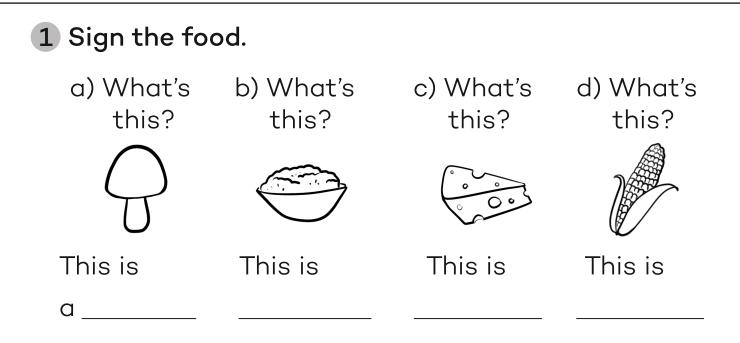





Bo you into <u>enecetate empt</u>	<u> </u>
Do you like	_?







2 What do you like? Match. (Porridge with chocolate).



- 3 Write about yourself.
  - a) I like soup with \_\_\_\_\_
  - b) I like porridge with \_\_\_\_\_
  - c) I like pizza with \_\_\_\_\_
  - d) I like salad with \_\_\_\_\_
  - e) I like pasta with \_\_\_\_\_
  - f)\_\_\_\_\_

#### 1 Read. Write the sentences.

a) one, know, I, Ostrich <u>I know one Ostrich.</u>

b) this, is, What, ?

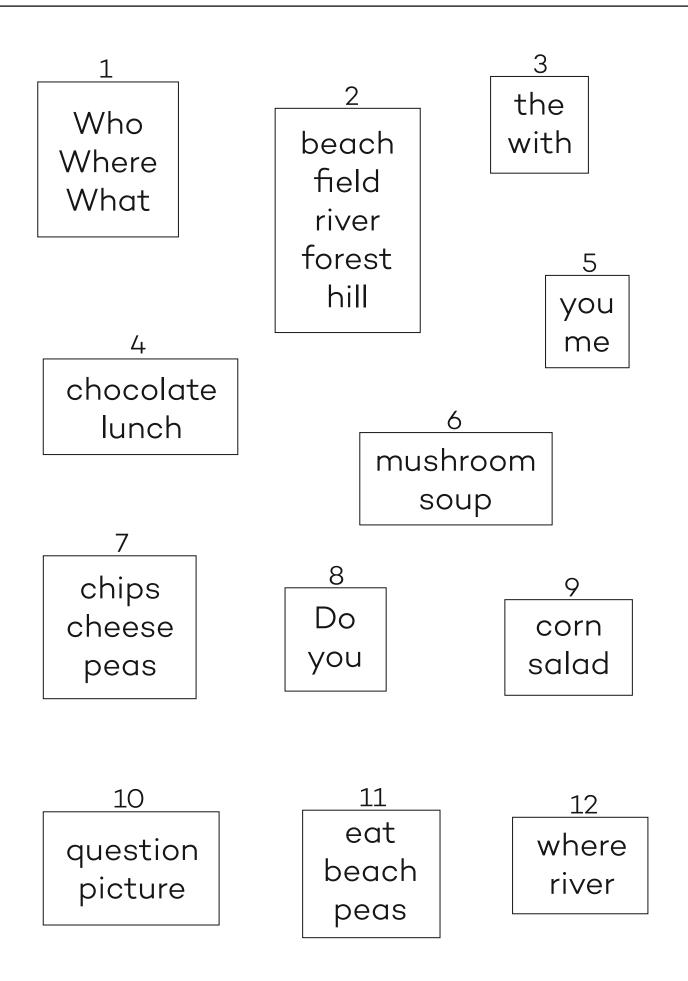
c) soup, like, I, with, peas

d) like, you, Do, pasta, cheese, with, ?

#### 2 Look. Write sentences.

It isn't a forest. It's a river.
lt isn't a river. It's a field.

<b>3</b> Write about yourself. Use Yes, I do or No, I don't.
a) Do you eat porridge with cheese?
b) Do you eat pizza with cheese?
c) Do you eat soup with cheese?
d) Do you eat pasta with cheese?
e) Do you eat salad with cheese?



## CATERPILLAR. LESSON 1.

1 Write Yes. I know one Caterpillar. He eats food that starts with letter "Cc" Is he funny? Is he kind? , he is. \_\_\_\_, he is. Is he smart? Is he strong? \_\_\_\_\_, he is. \_\_\_\_\_, he is. 2 Write don't. Can he play with a balloon? I\_\_\_\_\_know. Can he play school? I know. Can he play with a doll? I\_\_\_\_\_know. Can he play with a ball? Yes, he can. Caterpillar 3 Write Do. Read and say. Hello/ you play volleyball? Yes, I do. you play basketball? Yes, I do.


you play baseball?

Yes, I do. What about football?

I play football! I can show you!




#### 4 Look. Read and say.



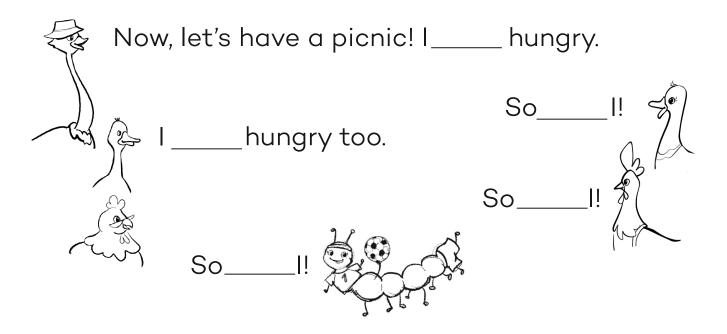
#### 5 Read and play.

Caterpillar says,

"Wait! I am carrying the balls. Take the balls. Let's practice! Bounce the ball. Throw the ball. Catch the ball. Bounce the ball. Throw the ball. Catch the ball. Kick the ball. Kick the ball. Kick the ball."



1 Write am.



2 Write the names of the food, the names of the pets.

"Caterpillar, do you like <u>porridge</u>?" <u>Ostrich</u> asks.


"Caterpillar, do you like \_\_\_\_\_?" asks.

- "Caterpillar, do you like \_\_\_\_\_?"\_\_\_\_asks.
- "Caterpillar do you like \_\_\_\_\_?" \_\_\_\_\_asks.
- "Caterpillar, do you like \_\_\_\_\_?"\_\_\_\_asks.

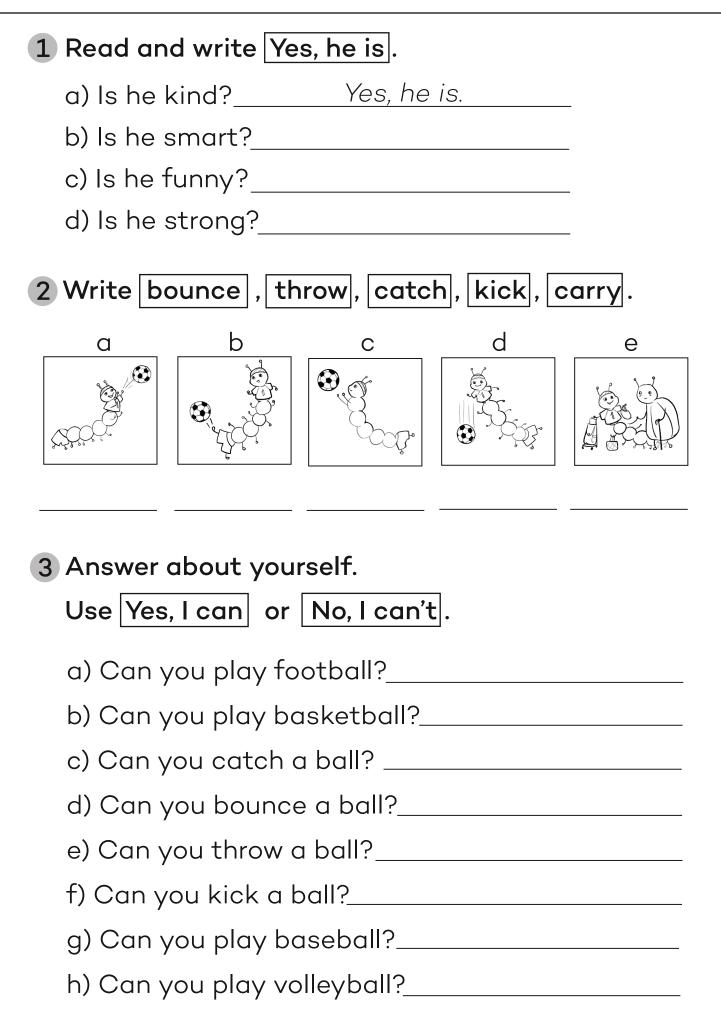
#### **3** What does Caterpillar say? Write?

- I don't like <u>porridge</u>. I don't like\_\_\_\_\_.
- I don't like\_\_\_\_\_. I don't like\_\_\_\_\_.
- I don't like\_\_\_\_\_.

I like **c**ereal, **c**arrots, and **c**upcakes!







<b>1</b> Look at page 30 ex. 1. Answer the questions.
a) Is Ostrich hungry? <u>Yes, he is</u> .
b) Is Rooster hungry?
c) Is Goose hungry?
d) Is Duck hungry?
e) Is Caterpillar hungry?
<b>2</b> Look at page 31 ex. 4. Answer the questions.
a) Where is Duck? <u>Duck is behind the tree</u> .
b) Where is Rooster?
c) Where is Goose?
d) Where is Caterpillar?
3 Answer about yourself.
Yes, I do or No, I don't . Yes, I can or No, I can't.
a) Can you throw a big ball?
b) Do you eat porridge?
c) Can you kick a little ball?
d) Do you eat carrots?
e) Do you eat cereal?
f) Can you catch a ball?

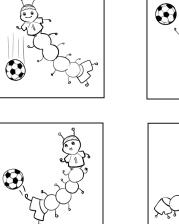








## 1 Look. Read and match.





a) He is bouncing a ball.

b) He is catching a ball.

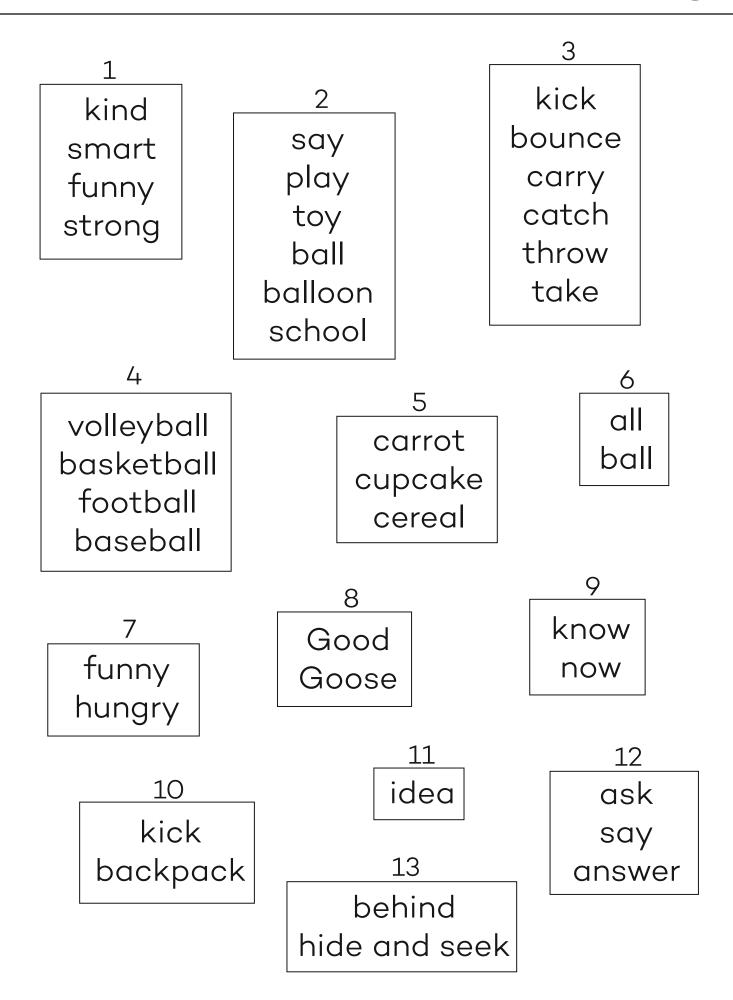
c) He is throwing a ball.

d) He is kicking a ball.

2 Look. Read and answer Yes, he is or No he isn't.


а		Is he kind?		
b	$ \begin{array}{c} 20 \cdot x = \gamma \cdot 400 \\ x \cdot \gamma + \gamma \cdot \gamma$	Is he smart?		
С		Is he strong?		
3 Look. Write Yes or No.				
a) Duck is behind the tree. <u>Yes</u>				
b) Goose is hungry				
c) Hen is playing with				
	her toy			
d)	Rooster is	writing on		
-	the sand			

## CATERPILLAR. READING TIME.



(3;







### CROCODILE. LESSON 1.

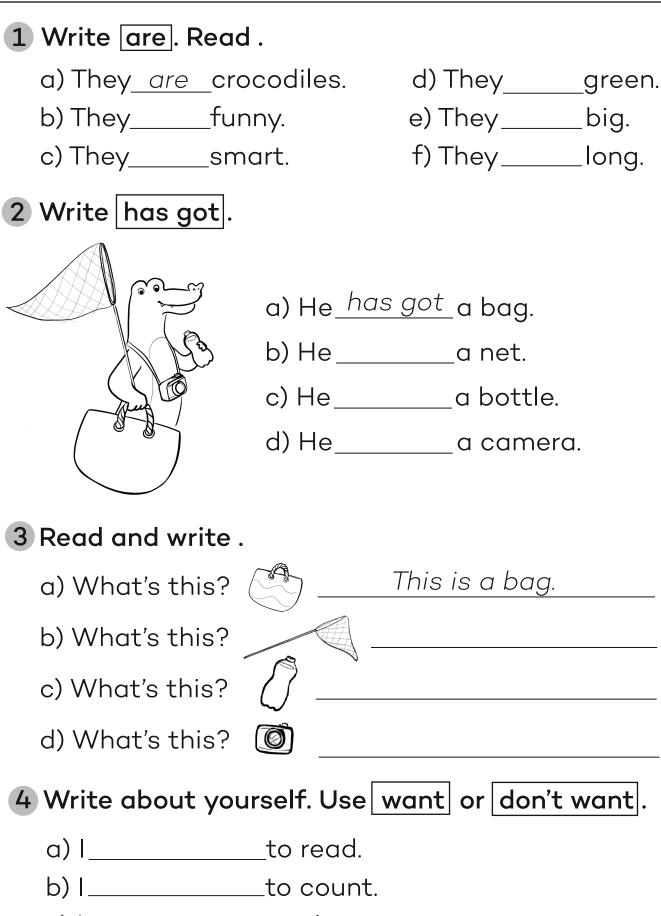


### CROCODILE. LESSON 2.



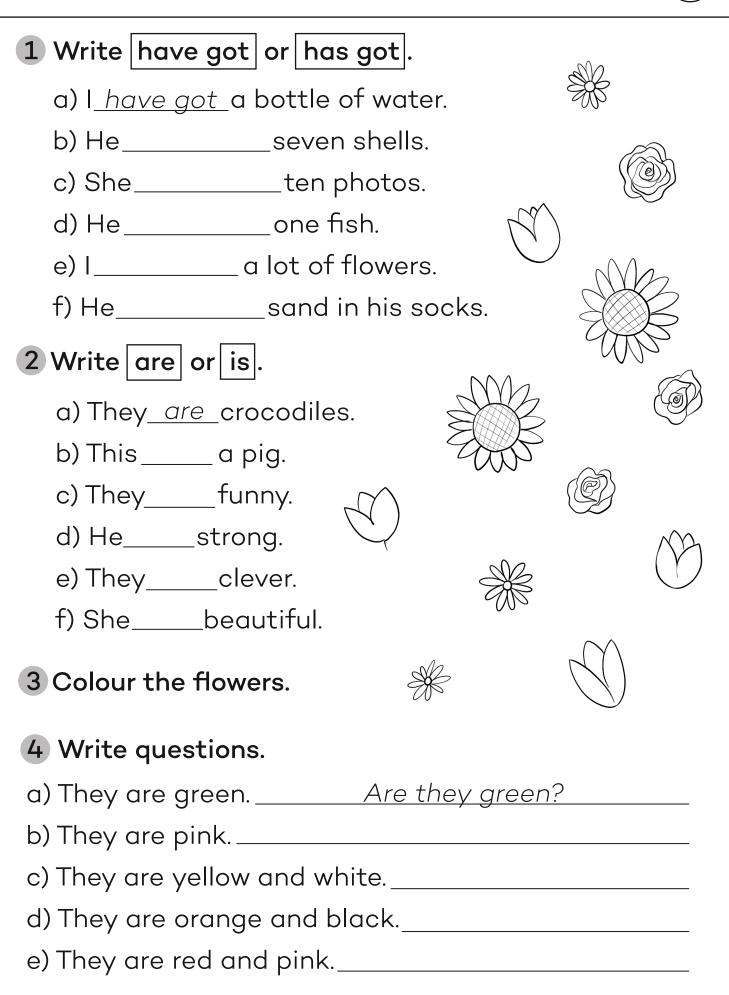
3 Colour the flowers in ex. 2. Read.
 The sunflowers <u>are</u> yellow and black.
 The camomiles <u>are</u> white and yellow.
 The roses <u>are</u> pink.
 The tulips <u>are</u> orange.





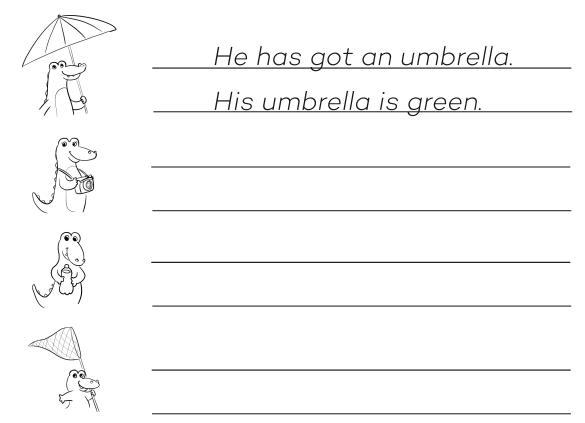
- c) I \_\_\_\_\_to play.
- d) I\_\_\_\_\_to write.

CROCODILE. LESSON 2. HOMEWORK 2.



41

## **1** Look and write. Colour.



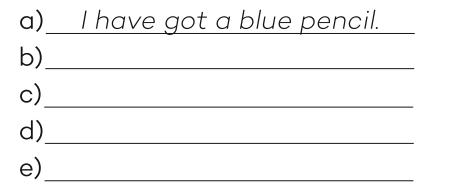
## 2 Read the words. Write the sentences.

a) number, His, is, favourite, nine

b) Her, is, favourite, colour, white

c) He, has, beautiful, got, a, wife.

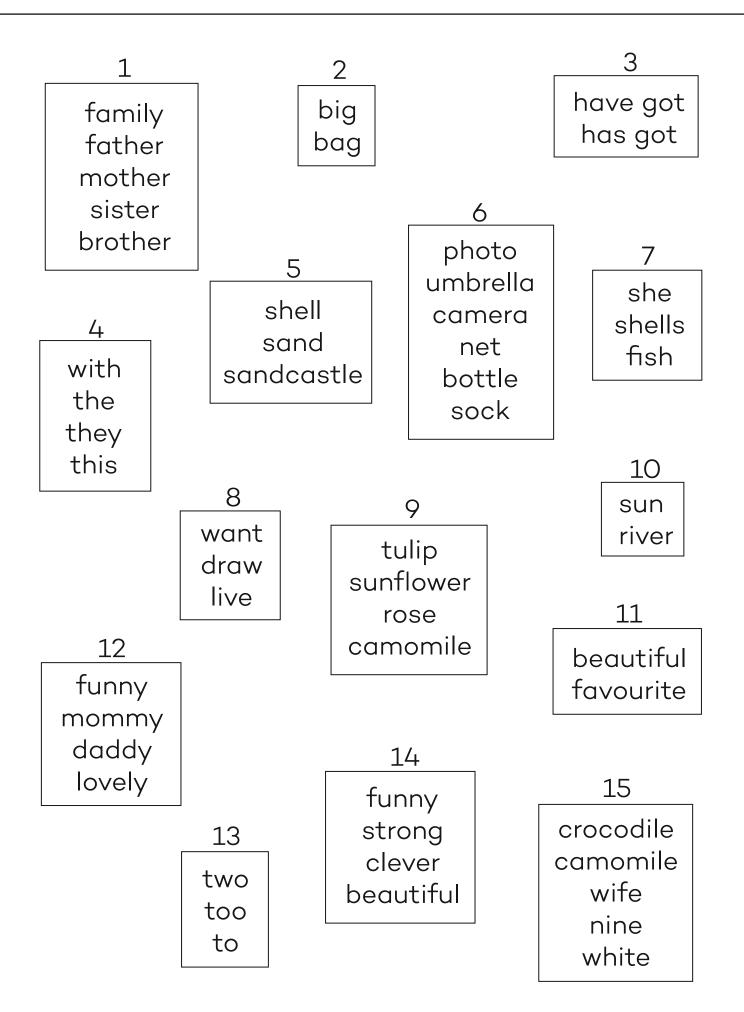
## **3** Write about yourself.








### CROCODILE. READING TIME.

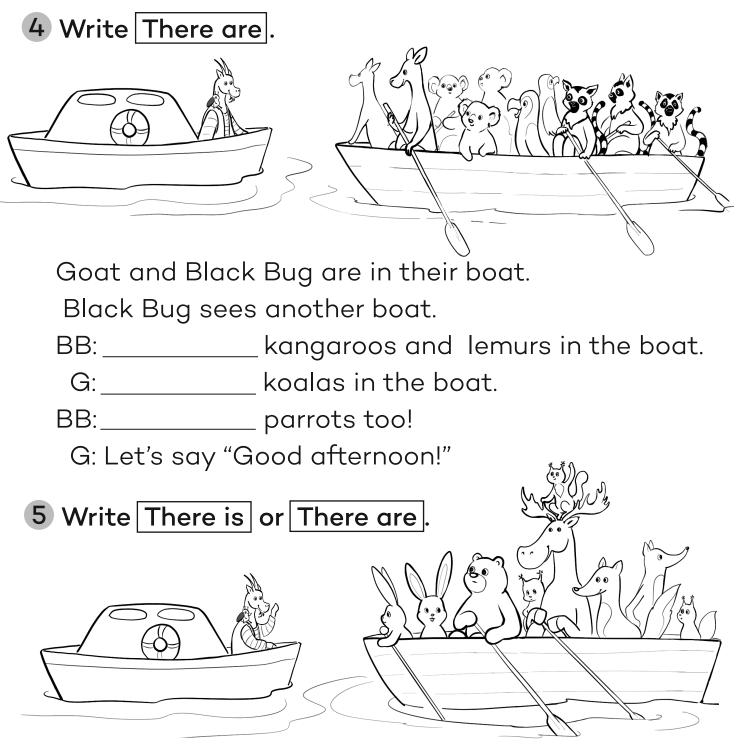


(43)

### GOAT. LESSON 1.



## GOAT. LESSON 1.



Goat and Black Bug are in their boat. Goat sees another boat.

G:\_\_\_\_\_\_ a bear in the boat.

BB: \_\_\_\_\_ hares in the boat.

G: Look! \_\_\_\_\_\_ squirrels and foxes in the boat.

BB: \_\_\_\_\_a moose too!

G: Let's say "Good evening!"





## 3 Write new. Read.

Goat asks, "Do you like your\_\_\_\_hats?" Snail says, "Look, friends! I am wearing a\_\_\_\_\_hat. I like it." Bird says, "I like your hat, Snail. Do you like mine? I am wearing a\_\_\_\_\_hat too!" Panda says, "Friends, I like your hats. Do you like mine? I am wearing a\_\_\_\_\_hat too!"



## 4 Write put on .

Panda, Snail, Bird say to Goat,

- "It's windy today, \_\_\_\_\_your socks.
- It's windy, it's true, \_\_\_\_\_you scarf.

It's windy, \_\_\_\_\_your sweater.

lt's windy,\_\_\_\_\_your jacket."

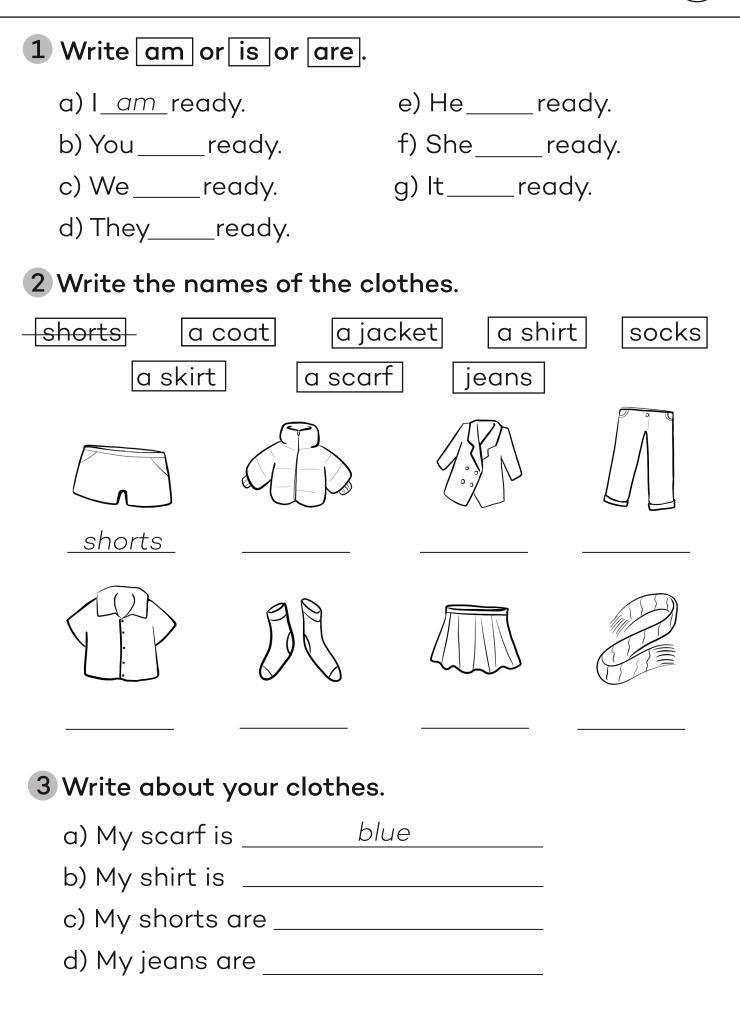
## 5 Read.

Goat says,

"Thank you, my friends! Don't worry! I am wearing my socks, my scarf, my sweater and my jacket. I am ready to sail!" GOAT. LESSON 1. HOMEWORK 1.



GOAT. LESSON 2. HOMEWORK 2.



(49)


There

## **1** Look at the pictures. Write.



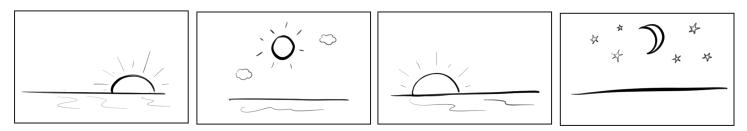
There are three animals in the

boat: a giraffe, a tiger and a hippo.





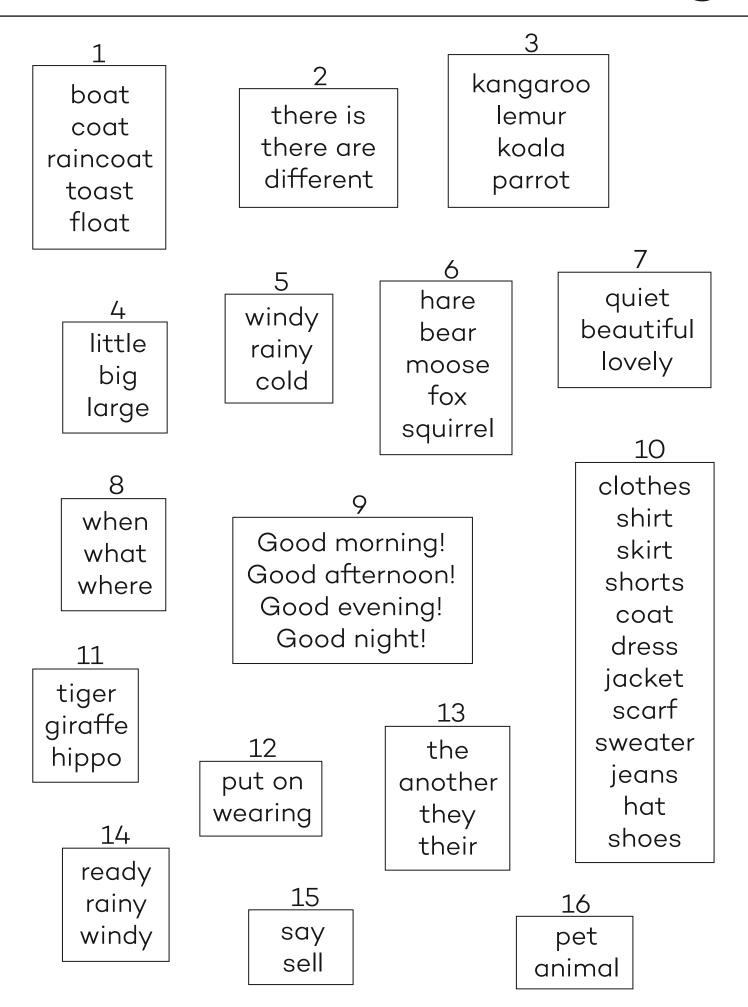
2 What do you say? Write.



## Good evening!



### GOAT. READING TIME.



51

## **1** Write like and ride.


Goat: Bug, do you \_\_\_\_our boat \_\_\_\_? Black Bug: Yes, I do! But I miss my friend. Goat: You can write a letter to your friend. Black Bug: It's a good idea!




Hello, my dear !	
How are you? My Goat and I go on a boat	
ride. We visit a lot of different places! We see	
mountains, waterfalls, valleys, a river, a forest	
a hill, a field and jungle. We sail when the weather	
is fine. I miss you. Write back soon! 🗾 🏒	
Your Black Bug	

## 3 Read.

Black Bug: Goat, my letter is ready! Where is an envelope? Goat: Let's look for it together!





a living room

a kitchen

a bathroom

a hall


#### BLACK BUG. LESSON 2.

## 4 Write next to and No, it isn't.

- Is it \_\_\_\_\_the clock?\_\_\_\_\_
- Is it \_\_\_\_\_the picture?\_\_\_\_\_
- Is it \_\_\_\_\_the plant?\_\_\_\_\_




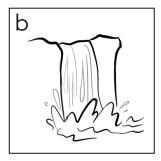
5 Write When. Read.

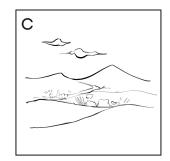




## 1 Sign the pictures.








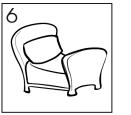


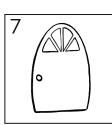
mountains

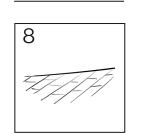


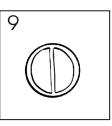




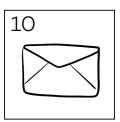












3 Answer the questions. Write No, he isn't or Yes, he is .

Where is Black Bug?


- a) Is he on the desk? <u>No, he isn't.</u>
- b) Is he on the shelf?\_\_\_\_\_
- c) Is he on the floor?
- d) Is he on the chair?\_\_\_\_\_
- e) Is he on the lamp?\_\_\_\_\_



3


## **1** Sign the pictures.

2





## a living room





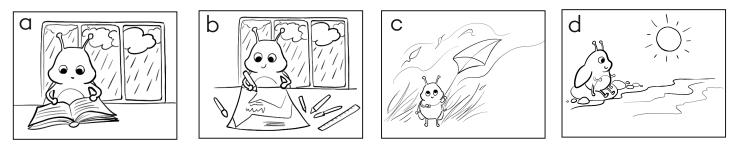
<u>C</u>





4

## 2 Write about the weather.



# 3 Write wearing.

It's rainy.



I am ready to drive my truck.

I am <u>wearing</u> a nice shirt.

I am\_\_\_\_\_a nice jacket.

I am\_\_\_\_\_nice jeans.

I am\_\_\_\_\_nice shoes.

 1
 What do you see? Write.

 Image: series of the s

**2** Read the words. Write the sentences.

a) lamp, on, is, There, desk, the, a <u>There is a lamp on the desk.</u>

b) There, plant, to, next, a, is, the, door

c) are, many, There, on, the, shelf, books

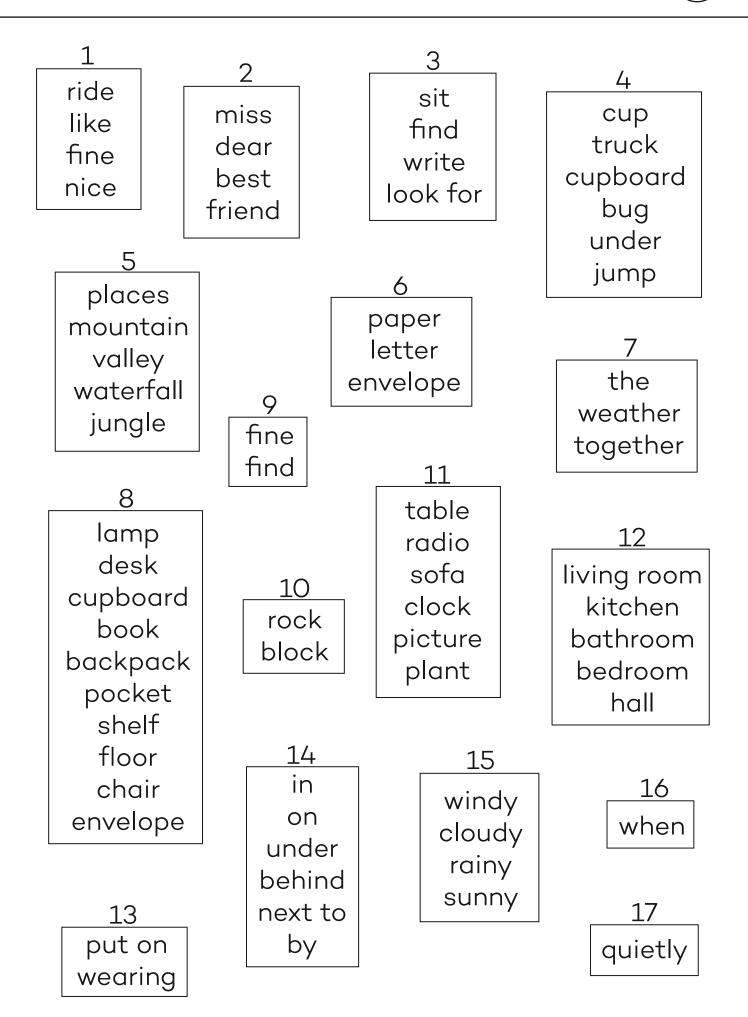
d) There, many, on, the, are, blocks, floor

**3** Write about yourself. Use Yes, I do or No, I don't.

\_\_\_\_\_


- a) Do you like reading?\_
- b) Do you like making posters?\_\_\_\_\_
- c) Do you like playing with a ball?\_\_\_\_\_
- d) Do you like flying a kite?\_\_\_\_\_

#### BLACK BUG. READING TIME.



(59)

1 Write doing



White Bug: Hello, Snail! What are you\_\_\_\_\_? Snail: Hello, White Bug! I am painting. White Bug: Oh! It's great!

## 2 Write I've got.

Look! I have got different paints.

\_blue to paint a waterfall.

\_\_\_\_brown to paint mountains.

\_\_\_\_\_yellow to paint valleys.

\_\_\_\_green to paint jungle.

**3** Write There is or There are.

\_a waterfall.

a valley.

\_\_\_\_ mountains.

\_\_\_\_\_a jungle.

My picture is ready!







**4** Write drawing.




- What are you \_\_\_\_\_ now?
- I am\_\_\_\_\_Pig. She is wearing
  - a white dress. She is dancing.




What are you \_\_\_\_\_now?
I am \_\_\_\_\_Hen. She is wearing a red shirt. She is writing.



What are you \_\_\_\_\_now?
I am \_\_\_\_\_Ostrich. He is wearing a scarf. He is climbing a mountain.











3 Write Have.

- -\_\_\_\_you got a picture of a nice day?
- Yes! I have got a picture with a rainbow!



- Yes. There are two very sad pictures.
  - \_\_\_\_\_you got your favourite pictures?
- Yes, two of them are my favourite.

- \_\_\_\_\_you got any sad pictures?

- \_\_\_\_\_you got your favourite artists?
- Yes! My favourite artists are Van Gogh and Anrie Matisse.

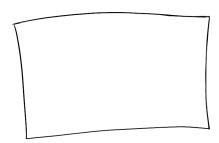
- \_\_\_\_\_you got your favourite place where you like to draw?

- Yes, nature is my studio.
- Thank you!



## 1 Write am , is or are.

- a) She<u>is</u> drawing a picture.
- b) He\_\_\_\_climbing a mountain.
- c) It \_\_\_\_\_ raining in the jungle.
- d) I\_\_\_\_\_reading a book.
- c) They\_\_\_\_dancing in the bedroom.




## a) In this pict

2 Read and draw.

- a) In this picture there is a sofa next to the sea.
- b) In this picture there are many books on the shelves.
- c) In this picture there are tulips, roses and sunflowers.
- d) In this picture there is a ruler on the desk.

<b>3</b> Look at p. 61. Answer.	-
a) Who is wearing a red shirt?	
b) Who is wearing a scarf?	
c) Who is wearing a white dress?_	

SNAIL. LESSON 2. HOMEWORK 2.





#### **1** Write your answers.

a) What can you paint blue?

I can paint a blue flower.


b) What can you paint yellow?

c) What can you paint green?

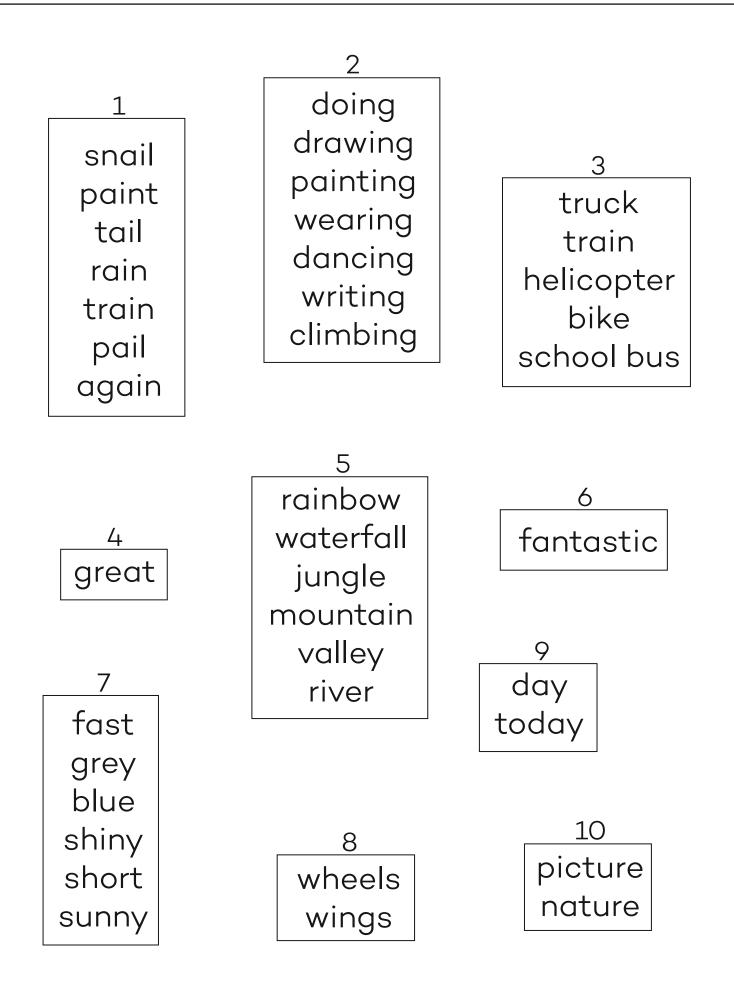
d) What can you paint brown?

#### 2 Read and draw.

What a wonderful picture! The day is sunny. The boat is sailing in the sea. There is a waterfall. There are brown mountains. There is a helicopter in the sky. There is yellow sand.



SNAIL. READING TIME.



(67)

\_\_\_\_\_ \_\_\_\_\_ \_\_\_\_\_ \_\_\_\_\_ \_\_\_\_\_ \_\_\_\_\_ \_\_\_\_\_ \_\_\_\_\_ \_\_\_\_\_ \_\_\_\_\_ \_\_\_\_\_ \_\_\_\_\_ \_\_\_\_\_ \_\_\_\_\_ \_\_\_\_\_ \_\_\_\_\_ \_\_\_\_\_ \_\_\_\_\_



## My Lovely Pets 1. Course Book 1.

Автор Шагарова Анна Владимировна 8-919-679-64-54 tobeinenglish@mail.ru tobeinenglish.com

Иллюстратор Юркина Надежда Сергеевна

Подписано в печать 28.07.2022. Формат 60х90/8. Бумага офсетная. Печать цифровая. Усл. печ. л. 6,5. Тираж 100 экз. Заказ № 2807.

Отпечатано в ООО «ЭКСПОЛ ГРУПП» 428003, г. Чебоксары, ул. К. Маркса, 31, офис 34 экспол.рф

#### Шагарова Анна Владимировна.

**My Lovely Pets 1. Course Book 2.** Авторское методическое пособие / А. В. Шагарова. – Чебоксары: Издательство «ЭКСПОЛ ГРУПП», 2022. – 59 с.

Книга с зарисовками о милых животных. Взаимодействуя с этими героями, мы знакомимся с новой лексикой и грамматикой. Закрепляем информацию с помощью диалогов и театрализации.

Как устроена основная книга? Разворот посвящён работе в классе, по нему построен весь урок. Далее следуют страницы с заданиями для домашней работы, страница для контрольного чтения.

Особая благодарность за редактирование книги Веронике Крючковой.

Отдельная благодарность за верстку книги Юлии Примаковой.

Огромная благодарность за осмысленное прочтение книги Алене Рындиной.

Издание третье. Исправленное и доработанное. © Шагарова Анна Владимировна, 2022 © «ЭКСПОЛ ГРУПП», 2022

Все авторские права защищены. Любое копирование и воспроизведение допускается только с письменного разрешения автора.